





MEDICINA NEI SECOLI

Journal of History of Medicine and Medical Humanities 35/2 (2023) 97-126

Received: 07.07.2022 Accepted: 23.03.2023

DOI: 10.13133/2531-7288/2777

Corresponding Author:

Aldo De Togni: aldodt@gmail.com

The Last Century of Malaria in Ferrara: from the Unification to the Boom Years

Aldo De Togni

Ex Direttore Unità Operativa Complessa Igiene Pubblica - Azienda USL di Ferrara, Italia

Abstract

The Last Century of Malaria in Ferrara

The Official Authority recognized that Ferrara was completely free from malaria on March 8, 1966. The history of the last century of malaria in Ferrara, drawing on the reports of the doctors involved in the fight against malaria, retraces the three antimalarial strategies that have followed one another, interspersed with the two World Wars. The changes in the ecological context extremely favorable to malaria, present in a large part of the province of Ferrara, leads the historical reconstruction.

Keywords: Malaria - Remediation program - Ecological contest - Poverty

Introduction

"The History of Malaria is a True Scientific Novel" (Bastianelli G., 1941)

On March 8, 1966, the President of the Italian Republic officially declared the disappearance of malaria from Ferrara. For the last century of malaria in Ferrara, data and documents allow a quantitative representation of the disease and a description of the struggles to eradicate it as well as its heavy impact on the conditions of the working classes.

Malaria had such an impact that the Nitti's statement applies also to the ferrarese peasants: "Malaria causes misery; but in turn it is misery that makes malaria more terrible". An episode demonstrates the validity of the reference to southern peasants: "In 1951 Vancini edited, in Rome, a feature film on the Po Delta: the editors believed that the images had been shot in Southern Italy".

This contribution⁴ presents the historical series of mortality from malaria in Ferrara, compared with the national data, and a first survey of all structured interventions of the anti-malarial struggle in the Ferrara area.

A reconstruction of the ecological context⁵ that made this territory (with entire upper Adriatic coast) an epidemiological unicum in Northern Italy⁶ accompanied the survey. The description of the ecological context traces the factors of transmission of malaria according to the Russell formula⁷ and the three parameters of malaria risk⁸: receptivity (presence, density and biological characteristics of anopheles), infectivity (ability of a species to become infected and to transmit malaria), and vulnerability (number of gametocyte carriers in circulation). The overcoming of the particular ecological context only allowed the elimination of malarial parasites, achieved with DDT⁹.

The ecological context of Ferrara in the second half of the nineteenth century (1861-1898)

Among the health problems that afflicted Italy after the Unification there was a resurgence of malaria, driven by the capitalist evolution following the unification and the consequent environmental¹⁰ and demographic changes. Only twenty years later, the Parliament investigation about the railways will be detected this serious problem, excellently summarized by Senator Luigi Torelli¹¹.

The malaria resurgence also manifested itself in the Ferrara area, where in the last two decades of the nineteenth century the malarial endemic [a situation characterized by the constant appearance of cases for several years through natural transmission on site] worsened becoming "meso-endemic with hyper-endemic areas", driven by favorable environmental and social conditions.

The Ferrara area had very favorable environmental conditions both for the reproduction of vectors, due to the extensive presence of water collections (in 1865 the province of Ferrara had 123,000 marshy hectares, out of 263,500 hectares¹²), and for the reproduction of Plasmodia, due to the climatic conditions of atmospheric temperature and humidity, resulting in a high receptivity.

About 60 species of anopheles, with very different levels of infectivity, transmit malaria, with a very variable presence from area to area. *An. sacharovi* was the most common species in the Ferrara area¹³, characterized by maximum receptivity - due to the Ferrara environment of the time that allowed larval development (small collections of fresh water with aquatic vegetation, sunny places with high ambient temperatures (22°-23°C) and high atmospheric humidity). This species was also highly infectious, being a strongly anthropophilic and endophilic (it remains inside the houses after the blood meal). The flexibility in the choice of its habitats - withstands stagnant waters up to 38-40°C and weak currents, withstands brackish water well, adapts as an adult to all sheltered environments - further increased its infectivity¹⁴.

The capitalist impetus following the unification hit the Province of Ferrara with extensive hydraulic reclamation interventions that led it to be the Holland of Italy. Isenburg effectively summarizes the story of the first post-unification reclamations: "Between 1872 and 1880 a series of entrepreneurs - especially banks - invested large capital in the province of Ferrara to reclaim the marshy lands to the east of the city. Since it is a speculation - an undertaking carried out exclusively to make high capital yield quickly, making the most of public subsidies - the works are carried out without hydraulic or agronomic expertise. The results are therefore particularly bad; however, the investment of capital causes a revolution in the countryside: many workers is required to carry out the hydraulic reclamation. Masses of agricultural workers leave the land and are concentrated in the lower Ferrara area, employed by new entrepreneurs: they become wage earners, diggers and day labourers (scarriolanti) and they rapidly suffer a deterioration in their social position. Around 1880, the hydraulic reclamations ended but the previous equilibrium is now broken: the laborers remain to build an army of manpower at the disposal of the capitalist (company or private)" ¹⁵.

In this period, about 88,000 hectares were reclaimed with major agricultural transformations that resulted in a sum of several factors. The reclamation failed to eliminate outbreaks of multiplication of mosquitoes: "the drying up of the land was not followed by a rational amendment of it, so that many lands where wheat is harvested today are more malarious than when [they were] covered by water most of the year" (Argenta Health Officer;1899¹⁶). The economic development was far from capitalist efficiency (lack of agricultural structure of large companies, very low agricultural production, bankruptcies)¹⁷. The resident population increased around the reclamations (between 1881 and 1901 in the Comacchio district the population increased by 15% while the provincial average increase was 9%, however higher than the national average)¹⁸. There was high seasonal unemployment with consequent primitive conditions of life of the laborers.

Adriano Prosperi summarizes the condition of peasants in the nineteenth century with the triad "unhealthy housing, poor nutrition, excess work¹⁹": the inhabitants in the villages surrounding the reclamation were very poor families, "housed in clay hous-

es", with a caloric and nutritional undernourishment because of low-income levels. "Being in a municipality with malaria implies an increase in the Gini index of 0.22, which corresponds to about one-third of the mean land inequality in the sample"²⁰. The Jacini investigation put the emphasis on overcrowding: "The agglomeration of laborers families is sometimes frightening. In a few small houses there are perhaps 100 families piled up²¹". Bertani investigated the hygienic conditions of land workers, drawing the conclusion that "in rural houses all the conditions for the greater spread of infectious diseases concur"²². The anti-malarial station of Ferrara describes the living conditions of laborers in Argenta as follows: "the families of laborers are about half of the rural population and constitute the most disadvantaged class and most pestered by disease. Often 8-9 people sleep in the same room. The diet is totally maidic for six months, with the addition of wheat mixed with corn in the other months"²³.

All these conditions facilitated the outbreak, persistence and spread of malaria, as recalled in 1910 by the Badaloni Report: "The Tuscan proverb "malaria is in the pot" and the Venetian proverb "chi xe mal nutrio, la freve ghe tien drio" (malnourishment and fever go together) have a great foundation of truth. The affluent classes - even in the areas most hit by malaria - are much less exposed to the infection than the working classes; but in the sense that they are more resistant to the infection due to the conditions in which they live"²⁴.

The presence of gametocyte carriers makes a territory vulnerable: the fragmentation of statistics on malaria in the first post-unification decades makes it difficult to estimate the vulnerability (number of subjects with circulating gametocytes present in the territory) for the 19th century.

In 1849, the head of the Comacchio hospital described the city as hypoendemic: "Pernicious in Comacchio are very rare"²⁵. In 1859, the Prof. Luigi Bosi²⁶ described Ferrara as hypoendemic too: "The city of Ferrara and some localities in the Ferrara area have only a very slight degree of marsh endemic, with periodic fevers between August and December, which mainly affect the humbler classes"²⁷.

A first quantitative data derives from the "Geografia nosologica d'Italia"²⁸, where Giuseppe Sormani²⁹ provides statistics of the causes of dispensations from military service, including "chronic diseases of the digestive organs". It is plausible that this category indicated malarial splenomegaly, as claimed by Sormani himself: "I have all reasons to believe, that under this title we understand especially spleen hypertrophy, a consequence of malaria cachexia". The territorial distribution of the indicator, cumulative for the years 1863-1876, is highly uneven: the recruits of the Comacchio district have a value (0.9%) double the national average (0.4%), three times the provincial average (0.3%), four times the value of the recruits in the Ferrara district (0.2%).

The clear correspondence between the map of the prevalence of dispensations for "chronic diseases of the digestive organs", prepared by Sormani, and the Malaria Map of Italy³⁰, by Torelli, should be underlined.

The "Malaria map of Italy" constitutes the first comprehensive - however qualitative - information on a national level of malarial morbidity and shows that the areas of "very serious" malaria in the North are limited to a coastal area extended from Friuli to Ferrara, corresponding to the habitat of *An. Sacharovi*, as noted by Missiroli's researches fifty years later³¹.

Hospital admissions for malaria are not very informative as "a hospital cannot give an exact picture of the malaria epidemic, because mild cases and those who are treated outside are not included, as well as those who move away from an unhealthy place after seasonal work". Therefore, the data on admissions at the S. Anna Hospital in Ferrara give some informations, limited to the urban center. In the last thirty years of the nineteenth century, about 7% of hospitalizations in the hospital in the county town were due to malaria (Tab.1). A hint of improvement can be glimpsed in 1901 (6% of hospitalizations for malaria). For a comparison (purely indicative), it is considered that hospitalizations for malaria in Rome constituted 25% of hospitalizations³².

1. Hospitalization for mataria at the 8.74mia Hospital (etc) of Ferrara), from 1071 to 1701									
Time	1871-74	1876	1880-1899	1901					
Data source	Scelsi	Vicentini	Celli; Baldassari	Baldassari					
Diagnosis:	721	201	4009	119					
intermittent periodic fevers	average:180/yr		average: 200/yr						
total hospitalized/year	10.264	unavailable	61.310	2059					
malarial/hospitalized	7%	not calc.	7%	6%					

Tab. 1. Hospitalization for malaria at the S. Anna Hospital (city of Ferrara), from 1871 to 1901

Based on: Scelsi G. Statistica della provincia di Ferrara. Ferrara: Bresciani; 1875; Vicentini ref. Bibliography; Celli A. L'epidemiologia della malaria secondo le recenti vedute biologiche Roma: Soc. Dante Alighieri; 1900; Baldassari L. L'Arcispedale S. Anna in Ferrara nel 1901 – Statistica sanitaria e considerazioni. Atti dell'Accademia delle Scienze mediche e naturali in Ferrara 1902; (III-IV):1-16

The study on the spread of malaria in the 124 garrisons of the Kingdom of Italy, in the three-year period 1877-79, confirmed the limited malarial endemic in the city of Ferrara³³. The range of morbidities was between 1504 malarial per thousand soldiers in force (Cosenza) to four malarial per thousand soldiers in force (Massa Lubrense, near Sorrento). The garrison of Ferrara presented 157 malarial per thousand soldiers in force, close to the median value (covered by two garrisons, Gaeta and Verona, both with 140 malarial per thousand soldiers in force).

The situation in the rest of the province was quite different: the 1885 survey specified that 87% of the residents in the province of Ferrara were exposed to "severe" malaria, compared to 7% of residents who were not exposed to malaria (tab.2). In addition, the reports of the health officials in the 1899 investigation confirmed the continuing serious epidemiological situation. Argenta: "over half of the population paid their tribute to malaria every year"; Copparo: "here malaria is endemic and cases of marsh ca-

chexia are frequent"; Mesola and Codigoro: "the whole municipality lies in a malarial locality"; Portomaggiore: "very frequent cases on the valley side"³⁴.

Municip. with		Doctors /10.000 inhabitants		Pharn	Exposed to malaria (%)		Died of malaria	
	1 (0/)		Others municip.	Municip. without pharmac.	serious	mild	(per 10.000 inhab.)	
Compartm. of Emilia	27	8,4	4,9	76	565	27	35	1,8
Province of Ferrara	18	5,8	4,5	1	69	87	6	7,1

Tab. 2. Health care indicators in the 1885 survey

Legend: Municip. = municipalities; Compartm. = compartment; pharmac. = pharmacies; inhab. = inhabitants Based on: DGS Risultati dell'inchiesta sulle condizioni igieniche e sanitarie nei comuni del Regno Relazione generale. Roma: Tipografia nell'Ospizio di San Michele; 1886.

In the next period 1900-1902, 50% of the inhabitants in nine municipalities (out of 18 in the Province) suffered annually by malaria: "(malaria) has marked for many years the primacy among the epidemics of the Argenta area although the mortality from malaria was always exceeded by that from tuberculosis, but there was malaria everywhere. No doctor treated a sick person unless he started first by administering the then expensive quinine, because he found malaria present in the patient"³⁵).

The determinants of malaria include control measures and therapeutic measures.

In 1885, the province of Ferrara had a welfare budget below the regional average (tab. 2). Until 1900, the only control measure implemented in Ferrara appear reclamations, which became, due to technical inability or insufficient funds, a contributory cause of the malaria resurgence after 1890. As regards antimalarial therapy, health care in the Ferrara area was scarce and difficult, due to both the lack of roads and the shortage of doctors and pharmacies. In 1862, health care is difficult in most rural areas "The outskirts of the territory to be covered even reach 40 kilometers. ... Roads in winter are difficult and disastrous" but obstacles to health care related to distances and travel difficulties will still exist in 1952. The problem was more acute in the lower Ferrara area: in 1882, the average extension of the area a doctor was supposed to cover in the Comacchio district was 48 square kilometers, versus 14 in the Cento district³⁷.

Furthermore, add the difficulty for many to access treatment with quinine, primarily due to the high price: the imported quinine salts cost £ 600/kg in 1880. Thanks to the favorable international market, in 1886 the cost dropped to £ 65/kg and in 1906 it went down to £ 45/kg³8. In 1911, under the quinine legislation, the cost for the municipalities was 6 cents per gram; for the public, quinine cost 8 cents per gram³9. In addition to

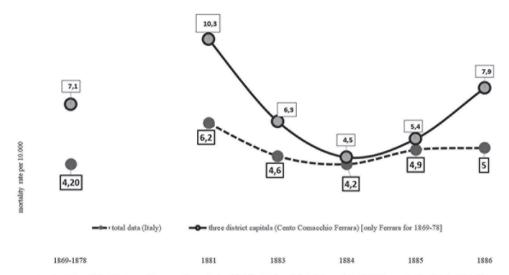
the cost, the use of quinine encountered various other obstacles. Numerous substitutes were used, generally cheaper, ineffective towards plasmodia even when endowed with antipyretic activity, so much so that, since 1859, prof. Bosi warned: "Sulphate was prescribed; we do not know of any other drugs that can do the same against these fevers; instead of doing a boring list of substances that the pharmaceutical pedantry boasts as substitutes". The high profit margin frequently led to sophistication and adulteration of the cinchona bark, against which Antonio Campana⁴⁰ himself, already in the 1802 edition, warned⁴¹.

Malaria, with its peculiar clinical manifestations, was cloaked in magical-sacral concepts that shifted the preference towards popular cures: "[the doctors] did not keep silent about the little faith that the locals have in the practices of good medicine, while then they give themselves to charlatanism with lively hope"⁴². The intermittent nature of malarial fevers led to a search for the origin of the disease in a supernatural responsibility: therefore, "folk medicine alternated or associated the natural remedies against fevers and diets with magical symbols"⁴³. Hence, the peasant custom of resorting, rather than to the doctor or pharmacist, to figures "who speculate on ignorance, on the sense of the supernatural, false doctors, and witches". Bertani's investigation also records the prejudices concerning the treatment of diseases "with the administration of beverages composed in the strangest way".

The mortality data do not adequately represent the malarial endemic: "mortality could not be taken as a true indication of the greater or lesser intensity of the malarial phenomenon" This is due to many reasons: the low lethality (in the second half of the nineteenth century malaria was assigned 2-4% of deaths), the clinical complexity, the indirect damages, the consequences on pregnant women and early childhood (not diagnosed as malarial), and the weakness of the geographical link.

However, more important is the consideration of the lack of other sources of information and, later on, the uncertainty of the reports on the number of patients these factors make the mortality statistics a "basic element for evaluating the presence of malaria, its severity and variations of its virulence". This statistic has the advantage of allowing a quantitative historical series, uninterrupted and of fairly constant quality, albeit with intrinsic limitations (difficulty of only clinical diagnoses, especially in children and consequent imprecision in detecting all deaths in which malaria would have been the cause; quality and completeness by the certifiers).

The collection of causes of death began as of 1881 only for the 281 main provincial and district municipalities, and as of 1887 for all municipalities. Fig. 1 presents an indicative reconstruction of the situation prior the year of the start of the statistics in all the municipalities, comparing an average annual mortality rate for the decade 1868-78 (based on data from 18 Italian cities, including Ferrara, reported by Sormani) to the mortality rates of the provincial and districts capitals from 1881 to 1886.



based on data published in: Sormani A. Geografia nosologica dell'Italia. In: Annali di statistica serie 2 vol. VI. Roma: Tip. Eredi Botta; 1881 (for the years 1861-78. The period 1869-78 is based on data from 18 cities and indicated with an annual average calculated over the entire period.); DGS Statistics of the causes of death that occurred in 281 Municipalities in the year ... (for the years 1881-1886. The period 1881-86 is based on data from the provincial and district capitals).

Fig. 1. Malarial mortality in Italy and in Ferrara, from 1868 to 1886 (indicative comparison).

Despite the caution due to the heterogeneity of data, in the '70s and '80s malarial mortality in Ferrara was higher than the national average (and quadruple compared to the regional average - shown in table 2). The peak of 1886 is a typical epidemic reignition, which occurred every five years approximately.



Fig. 2. Malarial mortality from 1887 to 1914, in Italy and in Ferrara

The national statistics of the causes of death began in 1887. Even taking into account the poor quality of information in some areas of the country at least in the first years of this statistic, in Ferrara it shows a mortality higher than the national average up to 1901 as well as five mortality peaks double the national mortality average (fig. 2).

The national figure of work related mortality (present in the first data series of the statistical collections and not reported here) records a high percentage of malaria deaths among farmers and shepherds: "among the poor"⁴⁵.

A territorial detail, referring to the last twenty years of the nineteenth century, is available for the provincial capital municipalities and for the municipality of Argenta, only municipality for which there are detailed reports by health officials (Tab. 3).

Tab. 3. Mortality rate from malaria in the district capital municipalities and in the municipality of Argenta (per 10,000 inhabitants)

Year	Cento	Ferrara	Argenta	Comacchio
1881	0,5	11,9	6,4	17,0
1882	1,5	7,9	2,9	14,0
1883	1,5	7,3	1,1	8,0
1884	1,5	5,2	1,7	4,9
1885	0,5	6,3	3,8	8,6
1886	1,5	8,8	6,4	11,5
1887	2,0	5,3	0,5	1,9
1888	1,5	3,5	4,1	10,5
1889	0,0	4,7	5	7,3
1890	0,5	6,4	4,5	9,1
1891	0,0	10,4	4,4	6,3
1892	1,0	2,9	3,4	7,1
1893	0,0	4,7	5,2	16,7
1894	0,5	3,0	4,2	13,0
1895	0,0	2,0	8,8	16,4
1896	0,5	1,9	9,6	9,4
1897	1,0	2,1	10,3	8,5
1898	0,0	2,9	1,6	6,9
1899	0,0	2,0	13,6	8,0
1900	0,5	1,5	16,6	10,9
1901	0,0	3,0	7,2	17,7
1902	0,5	3,4	2,9	9,1
1903	0,5	1,3	1,4	8,1
1904	0,0	0,5	1,9	8,0
1905	0,0	0,8	0	7,0

Based on: DGS Statistics of the causes of death that occurred in 281 municipalities in the year [from 1881 to 1886]; DGS Statistics of the causes of death in the year [from 1887 to 1905]; Orta F., L'Igiene nel Comune di Argenta 1879-1903 Argenta: Tipografia Argentana; 1904; Orta F. Triennio 1904 - 05 - 06. Note di demografia sanitaria e di epidemiologia. Argenta: Tipografia Argentana; 1907.

Cento shows a stable epidemiological situation with low mortality over the twenty years (about 1/10,000).

Ferrara has five-year peaks typical of mesoendemia, which have been attenuating since 1895. Comacchio has values on average double the provincial average with recurrent epidemic peaks (mortality exceeds 8 per 10,000 [75th percentile for the data observed in the 25-year period taken into consideration] for 18 out of 25 years). The serious environmental impairment of the city of Comacchio and its surroundings, described by the health official in 1895⁴⁶, together with an unfavorable ecological context, could explain the hyperendemic afflicting it.

Argenta up to 1894 shows a similar trend to Ferrara, with three five-year peaks in the same years; from 1895 mortality increased until 1900, due to the negative effects of reclamation (in Argenta the 75th percentile is exceeded for 5 years). Mortality in Argenta (where the antimalarial station was active until 1900) dropped to zero in 1905, while in Comacchio it remained high.

Enea Casorati⁴⁷, the health official of Argenta until 1904, referring to the last five years of the nineteenth century, recalls the importance of the indirect damages of malaria ("the mortality figures do not represent all those deaths reported for intercurrent illnesses (especially pneumonia) that would not have occurred if it were not for deeply malarized subjects"). He estimated that in some villages with very high malarial endemic (Longastrino and Filo) and medium-high (Argenta centro and Consandolo) malaria super mortality caused 60% of deaths. He pointed out that in the same localities the mortality under 5 years was between 32% and 40% of births (compared to 29% nationally). In fact, malaria was often an indirect cause of infant mortality due to the malarial infection suffered by the pregnant mother as well as for her working until delivery.

The "Ferrara antimalarial station" and the first twenty years of the antimalarial struggle (1899-1920)

On December 5, 1898, the Provincial Deputation of Ferrara⁴⁸ participated in foundation of the Society for the studies of malaria⁴⁹. Undertakings of these Society included legislative proposals in relation to safeguards against malaria that will be approved between 1900 and 1907, and the creation of antimalarial stations to "extend the good results obtained in the stations set up in the Roman countryside". The antimalarial stations have two objectives: 1) reduction in the number of mosquitoes; 2) elimination of contacts between mosquito and man (by means of metal nets and curative and prophylactic quinine)⁵⁰.

Next year, in October 1899, the activity of the antimalarial station of Ferrara begins "to study the local conditions and possible application of the prophylaxis that the new discoveries have suggested", with the patronage of the municipalities of Argenta (quite clearly sensitized by the tripling of deaths from malaria in the decade 1891-1900) and Copparo (zone of malarial hyperendemia).

Eugenio Centanni⁵¹ presented the first results in the speech for the opening of the academic year: "In 1900, prof. Celli⁵² with the provincial doctor dr. Marchese and with prof. Centanni visited various parts of the Ferrara territory to study the problem of malaria"⁵³.

In the province, the malarial situation was serious: "The microscopic observation on the blood of many malarials has persuaded us that this [summer-autumn] form is very frequent throughout the season. The lack of severe forms must be attributed to the wide use that is made of quinine here and in part also to the habit acquired by this population towards the disease and to a recent comforting trend in the use of quinine. Today we can see in many homes the bottles of quinine salts that the workers take directly even without the intervention of a doctor".

The study of drainage canals, waterways and other water bodies in ten locations (Argenta, Codigoro, Migliarino, Casaglia, Bando, Lagosanto, Comacchio, Magnavacca, Paviero, Campotto) confirmed the malarigenous characteristics of the Ferrara environment: 1) "the reclamation has changed little or nothing with respect to malaria: the vast network of stagnant canals constitutes the main malarial outbreak in the region". "Anopheles larvae have been found in fresh water canals at all times"; 2) "The hemp retting ponds contain anopheline larvae when the hemp is not retting"; 3) the remaining "stagnant freshwater is an anophelic environment at least for the first half of the season"; 4) The Comacchio valleys never present mosquito larvae". The measures of prophylaxis resumed the indications of Celli: 1. treatment of patients "with generous and prolonged doses of quinine", warning that "the proximity of a patient [of malaria] should not be considered indifferent"; 2. mosquito nets; 3. reclamation of anopheligenic waters.

In 1903, after Centanni's departure for the University of Cagliari, Francesco Orta⁵⁴ seems to assume a central role in the activity of the Ferrara Antimalarial Station, centered on Argenta as an area of study and experience: "the Society for the studies of malaria ... gave me the task of carrying out a program⁵⁵". In the documents from the Historical Archive of the Municipality of Argenta, relating to the "Health and Hygiene" category for the first decade of the twentieth century, mention is made of the Antimalarial Station only in the publications of Orta. The limitation of the activity of the Antimalarial Station to the Municipality of Argenta can be deduced from the presence of reports on the activity limited to the Municipality of Argenta and is confirmed, for example, in the observation that the first epidemiological observations were limited to Argenta, "for the other municipalities we received very fragmented reports".

A popular information brochure⁵⁶ created in 1900 documents the Station's commitment to education. The activity of the antimalarial station until the arrival of "State quinine" was of an experimental and educational type: "in Argenta the antimalarial campaign promoted by our company started in 1900 and already in 1901 and 1902 quinine prophylaxis was done. The municipality of Argenta, the hydraulic consor-

tium, the Italian-Swiss Agricultural Company contributed to the noble purpose"⁵⁷. In 1901-1902, in patients treated with quinine, infections were reduced by over 66%, with evident social repercussions: "upon the revision of the settlements agreements it was accepted and accepted that the owners provide quinine free of charge to their workers". Nonetheless, the comparison between the 1901 campaign program and the final report for 1902 suggests difficulties in quinine prophylaxis: "the use of quinine according to useful rules is not so popular" observes Orta. The peasants and the poor had to be convinced to take the drug according to specific plans, difficult to accept due to the widespread ignorance and distrust at the popular level. The fight against malaria was essentially based on quinine (the nets were an expensive product; very often also inadequate due to the low quality of the houses), distributed through medical practices: Orta made use of the collaboration of the local medical doctors, who sometimes appear as co-authors in the reports; there are no references to auxiliary personnel or antimalarial dispensaries.

The large number of laborers ("In the province of Ferrara, between 1871 and 1901, stable agricultural workers - tenants, sharecroppers, herdsmen - decreased from 50,000 to 36,000, [..] the laborers instead increased from 12,000 to 45,000 "58), poor and with little employment made Ferrara one of the most socially unstable areas of the country. During the Giolitti age (1903-14), consistent reclamation works were carried out also to respond to job demands on part of the laborers' leagues⁵⁹: construction of the Botte del Burana outlet channel; changes to the drainage network of eastern reclamation and upgrading of the Codigoro drainage systems; start of the Rhine reclamation. The State Quinine Law required the identification of malarial areas. The classification of malarial areas in the Ferrara area was established with the R.D. n. 201 of 8 March 1903 and subsequently expanded in 1904 and in 1906: only four municipalities, out of 18, remained free⁶⁰.

Starting on July 1, 1903, the distribution of State Quinine began in the tobacco-selling monopolies: "The State assumed the burden of purchasing guaranteed quality quinine on the international market, packaging it in tablets and distributing it in the malarial areas included in the program. The drug would be provided free of charge to the poor and to all those who worked outdoors" In a few years, thanks to the activity of the anti-malarial chair (and the local Labor League), the acceptance of quinine evolved favorably in Argenta: "The workers of the land in the malarial areas of our province ask for quinine directly and take it with the same fervor that they put into their struggles for economic redemption" The effectiveness of the interventions conducted at the beginning of the twentieth century shows in Fig. 3, with the halving of the percentage of malaria in the three-year period 1904-7, since the arrival of state quinine in all the municipalities under investigation.

An unpublished letter⁶³ from the Mayor of Argenta to the Minister of the Interior summarizes the synergies put in place and the results achieved in the first nine

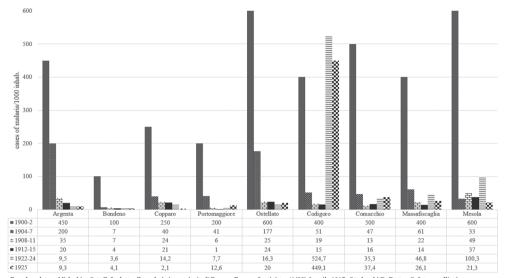
years of the fight against malaria. "While a decade ago the average morbidity was between 40 and 50%, now we are down to minimum percentages (4%) with the firm confidence we will see them still decrease. The most important part is up to the Hygiene Office and the municipal doctors who do their best to implement the laws on malaria (...) for the distribution of quinine and the identification for the sick. The municipal administration did not fail to assist the hydraulic consortium in the execution of those works that reduce the permanent causes of the malarial environment. Concerned about the conditions created by the periodic unemployment of the occasional workers, it carried out several road works in the marshy area, having the Technical Office take into account that the lateral drains be arranged to permanently remove stagnant water. For its part, the Consortium Administrator has built solid riverbanks for a long stretch of its hydraulic district; it has also regulated the waters of a vast area with a new network of canals, correcting a primitive deficiency; has expanded its drainage plant by increasing its potential. The same Administrations have not failed to favor the application of mechanical prophylaxis means, pushing private individuals and the Agricultural Company to install metal meshes in homes".

Since 1902, following the requirement to report cases of malaria, it should have been possible to follow the evolution of morbidity. However, the completeness of reports of infectious diseases has always represented a critical issue; even more so for malaria where clinical diagnosis is not a sufficient criterion and not all patients consulted a doctor, due to the distance or cost of the visit or cultural factors. In addition, the interests of landowners (they had to pay quinine to employees) and of municipal administrations (they had to pay quinine to the poor) stood in the way: "Some municipalities, in violation of the law, omit reporting malaria cases in order not to be burdened by the expenses that the law imposes on the Municipalities and, for them, on the owners of the land in the malarious areas" 64.

Malarial morbidity data in the first fifteen years of the twentieth century in nine municipalities of the Ferrara province with malarial reclamation are accompanied by the clarification "I checked the data with colleagues"⁶⁵. According to these data, starting from 1904, the number of malaria patients began a decisive decline in the nine municipalities, a decline probably due to the synergistic effect of the increased availability of quinine, the improvement of hygienic conditions and the economic improvement reported for the Giolitti age⁶⁶ (Fig. 3).

In a decade, the amount of quinine supplied to the municipalities of Ferrara by the State Quinine Company doubles: 128.53 kg had arrived in 1905; in 1914 became 288.63 kg (Fig. 4).

In the five-year period 1887-91, Ferrara had had a mortality rate of 6.4 per 10,000 compared to the national mortality rate of 5.8 per 10,000 (the highest mortality was Cagliari with 35.2 per 10,000).



Based on data published in: Orta F. La lotta alla malaria in provincia di Ferrara. Ferrara: La rivista, 41(28) 8 aprile 1917; Ottolenghi D. Brotzu G. Intorno all'azione esercitata dalle bonifiche sull'endemia malarica nel Ferrarese. RIVMAL 1927 2:268-322

Fig. 3. Malarial morbidity in nine municipalities of Ferrara province, years 1900-1925 (patiens/year per 1000 inhab.)

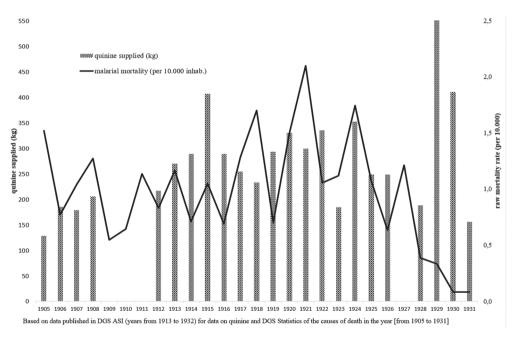


Fig. 4. Quinine supplied to municipalities by the Company for quinine and malarial mortality in Ferrara from 1905 to 1931.

In the five-year period 1905-9 Ferrara has a mortality rate of 1 per 10,000 compared to the national average of 1.4 per 10,000 (the highest value is always Cagliari, with 10.3 per 10,000)⁶⁷.

Until 1915, malarial mortality in Ferrara stabilized to one death per 10,000 inhabitants. The lack of a linear relationship between quinine supply and mortality highlights the epidemiological complexity of malaria due to the interconnection of ecological, biological and social factors.

Despite the decrease in malarial mortality, the criticisms on part of the medical-academic current about the strategy of quinine prophylaxis in the healthy remained: "The quinine prophylaxis has helped by putting quinine within everyone's reach [...] Only treatment allows the doctor to fight effectively against malaria, since it is certainly less difficult to treat a limited number of patients, rather than pursuing the unattainable aim of treating with quinine entire populations for prophylactic purposes"⁶⁸. The criticisms were also resumed in the local press⁶⁹ and Orta intervened in the diatribe contesting those who argued the harmfulness of the use of prophylactic quinine: "on the basis of nine years of daily observation of clinical facts, these inhabitants have never been as prosperous as they have been since taking quinine"⁷⁰.

In 1916, Orta believed that it was possible to further improve the result achieved by adding together anti-Anopheles measures, intensive treatment of malaria, widespread and rational quinine prophylaxis and educational propaganda by improving the malarigenous environment through "the small reclamations in the great reclamation that is the agricultural reclamation in its true sense" In this article, was published in "La malariologia" (edited by Ernesto Cacace), Orta qualifies itself as Director of the Ferrarese Section of the educational-antimalarial and hygienic-antimalarial station of Naples and Capua and Director of the itinerant Chair of antimalarial hygiene for the province of Ferrara, specifying: "As of 1913 we have adopted the method of prof. Cacace which is very practical and effective". With Italy's entry into the war, preventive measures slowed down due to the subtraction of funding and personnel, swallowed up in the war effort, the deterioration of living conditions and the worsening of land maintenance. "In recent years, in the Ferrara area, malaria has caused several deaths, and in 1915 malaria caused 23 deaths, among them many children. We had been several years without any deaths".

The "Ferrara Section for the study of malaria in reclamation" and the next twenty-five years of fight against malaria (1920-1945)

Even in Ferrara, the slowdown in anti-malarial measures during the conflict and the return of malarial veterans eroded the progress achieved in the pre-war period, with a rise in morbidity everywhere as shown in Fig. 3; the case of the Municipality of Codigoro is emblematic: it returned to levels of morbidity equal to those of the late nineteenth century. In the inter-epidemic period 1922-3, Rodolfo Viviani e Giuseppe Martinelli, from the University of Bologna, verified the extent of latent malaria in the nearby Municipality of Mesola by examining 106 children from Goro and 40 children from S. Maria in Bosco, Torre Abbà and Gorino. Latent malaria was present in 42%

of children in good health conditions, while following quinine treatment negativized 60% of them⁷³.

Anti-malarial activities in the post-war period appear based on a bureaucratic approach centered on quinine: "[The Directorate General of Health] admitted to having pursued with strength and means above all the work of quinization of the population but neglected to encourage and control the interventions of disanophelization with the use of larvicides, and small land reclamation"⁷⁴.

This approach is confirmed in the report of the provincial health official Giuseppe Monti on the anti-malarial campaign of 1923⁷⁵. He bets everything on quinine and shows little faith in small reclamations, because the physical characteristics of the territory. Yet, he evaluated the health situation as "improving", despite 6579 patients treated, 2461 detailed clinical diagnoses and 31 deaths, and the signs of a resurgence reported by the two researchers from the University of Bologna. Indeed they wrote: "Except for a few sporadic cases of infection occurring occasionally in some towns in the upper Ferrara area, it can be said that by now malaria was limited only to the lower Ferrara area. Recently, however, the infection has made its reappearance in a fairly significant proportion in the localities of Ravalle, Porporana and Casaglia, in the Municipality of Ferrara, where some hydraulic reclamation works were suspended during the war". The two researchers were enrolled in the 1923 campaign to support the antimalarial action of the Delta doctors. Their in-depth diagnostic investigations shows a meso-endemic epidemiology: from the 14% of the men examined in Ariano were malarial, to the 26% in Comacchio, until the 36% in Goro and Gorino.

After the war, began the reclamation works neglected during the conflict, including many small reclamations, and started the reclamation of the Trebba, Ponti, Raibosola valleys in the Comacchio area and the Mantello and Destra Reno valleys in the Argentano.

However, the criticality of the socio-economic situation did not change.

Ferrara remained a hodgepodge of structurally under-employed laborers ("At the 1931 census the families of day workers and sharecroppers numbered 97,000 people - out of 232,000 employed in agriculture) and social imbalance was very strong ("1% of landowners - 33 people - held 41% of the taxable income" and contributed to the affirmation of agrarian squadronism in 1921 in the Ferrara countryside. This unstable situation originated numerous protests even in the years following the coming to power of fascism. The presenters of the reclamation land program argued that: "it is not true that the Ferrara area is not capable of supporting all its children. We only need a more rational demographic distribution". To this aim, fascism took hold of some critical instances of the reclamation model, which evolved in the first decade, advocating the conversion of the reclaimed areas to intensive agricultural activity and relocation. In the measures passed between 1923 and 1934, the goal of eradicating malaria was included in a broader strategy: recovering the territory to stabilize

masses of unstable laborers and peasants⁷⁸. The fascist regime tried to curb the explosiveness of the Ferrarese workers with the so-called "sbracciantizzazione (change in status of the position of day laborers) of the Ferrara area" which provided for: 1) sharing (which forced laborers to reside in the reclamation); 2) employment of a fixed number of laborers (which forced owners to hire seasonal workers); 3) transfer of the largest possible number of families living in Ferrara to reclamation areas through the Colonization Authority of Ferrara (the transfers of Ferrarese laborers to the Agro Pontino and Sardinia produced the first real demographic decline in Ferrara in 1931-36⁷⁹, contributing in part to the attenuation of malaria in the Ferrara area). In the Ferrara area only 350 houses were built out of 6,000 planned⁸⁰; the complete reclamation resulted in loans to large landowners.

In order to create a more effective antimalarial strategy⁸¹, in 1925 Alberto Missiroli⁸², in collaboration with the Rockefeller Foundation⁸³, created in Rome the "Experimental Station for the fight against malaria" through both the study of local conditions and the antilarval interventions by Paris Green⁸⁴. The Station would have demonstrated the effectiveness of the struggle based on the integration of the anti-larval fight with quinine treatment of the population.

The Experimental Station developed into a dozen of peripheral sections, located in selected areas. Among these, prof. Donato Ottolenghi⁸⁵ created, in Ferrara, the "Section of the Experimental Station for the study of malaria in reclamation". This Section was supported by the Malaria Commission of the League of Nations, who agree with the Ottolenghi's proposal to study the action of reclamation on malarial endemic, in response to malariologists who believed that reclamation did not had no direct effect on pre-existing malaria⁸⁶.

The "Section for the study of malaria in reclamation", with funding from the Ministry of the Interior and from the Rockefeller Foundation⁸⁷ and the support of the municipality of Ferrara and the municipality of Jolanda di Savoia, installed a research laboratory at the premises of the University of Ferrara with a staff of five researchers (including Giuseppe Brotzu⁸⁸).

This Section adopted a rigorous working method ("The fight against malaria must always be carried out according to a precise, complete program, adapted to local conditions")⁸⁹, and trained local operators. He applied the strategy supported by the Rockefeller Foundation, carrying out investigations on the role of determining factors with malariologists and entomologists in every locality. Indeed, the work began with the examination of the local sanitary conditions and identified three locations with highly differentiated characteristics: Jolanda di Savoia (reclaimed, a very little malarial), Diamantina (reclaimed, malarial) and Gorino (not reclaimed, very malarial). In these localities, investigated the entire malarial determinant, including the sweep of plasmodia carriers. The results exemplify the strategy of "local study of the contact between anopheles and man". (Tab. 4).

Tab. 4. First study of the anopheles-man	contact by the Ferrara S	Section for the study of malaria in	recla-
mation (1925). Main results.			

	Jolanda di Savoia	Diamantina	Gorino
Physical characteristics	hydraulic and agricul- tural reclamation com- pleted, large canals well managed, smaller canals dry in summer imperfect hyd lic reclamation agricultural re- mation		valleys, with fresh water from the Po di Goro
Area studied (sq. km)	10	4	1,4
Inhabitants	2247	192	402
Malarial epidemic	free	serious	serious
Splenic rate (90)	3,7%	66%	44%
Carriers of plasmodia	carriers: 1%	carriers: 35%	carriers: 47%
Positive infants	0	25%	50%
Socio-economic conditions	fair	poor	excellent
Nutrition	fair	poor	excellent
Crowding (inhab./room)	4,4	3,5	3,9
Generic health care	good	good	good
Means of defense against anopheles	Windows close before sunset	Windows close before sunset	Windows close be- fore sunset
Most numerous anopheles species	A. maculipennis	both	A. sacharovi
Anophelic density	light	medium	very wide
Behaviors of anopheles: 1. they sting humans when they are in homes	all	all	all
2. can become infected	all	all	all
3. go to the stables	Yes, quickly	slowly	No
			(there are no sta- bles)

Based on: Ottolenghi D, Brotzu G, Intorno all'azione esercitata dalle bonifiche sull'endemia malarica nel Ferrarese. RIVMAL 1927 2:268-322

Jolanda di Savoia, in the heart of nineteenth-century reclamation, was found almost free of malaria: "causes of the absence of malaria in Jolanda are the reclamation, with marked lowering of anophelism, the extreme scarcity of gametophores, the wealth of livestock, the trend of Jolanda's Anopheles to abandon the homes".

On the basis of the recorded splenic rate⁹⁰, extended from 12.5% in Jolanda di Savoia to 72% in Diamantina, it is possible to quantify the malarial situation in the Ferrara area in 1925 as mesoendemic with areas of hyperendemic: therefore there was high vulnerability in large areas of the Ferrara Province.

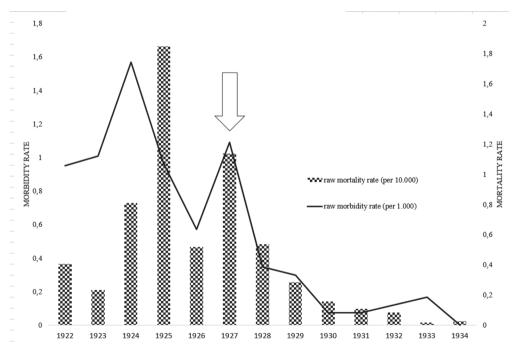
The first anti-malarial campaigns were based above all on hydraulic reorganization works and on the fight against larvae with Paris Green.

The struggle of the Section started from Diamantina⁹¹, a rural locality near the city of Ferrara with a malarial recrudescence in progress. The Section's research photographed the deterioration of the environmental conditions in these suburb of the city ("here [Diamantina] the reclamation was very imperfect with faulty water drainage"). The excavation of the Boicelli channel⁹² and the concomitance, in the years 1924-26, of a very high humidity (> 60%, never recorded since 1900), which facilitated the increase in anophelic density, expanded malaria to a large portion of the municipal territory.

The larvicidal intervention affected an area of 30 square kilometers between the province capital and the Po River. The effects was monitored with 45 control stations and show good results: a 76% reduction in malaria morbidity in the reclaimed area, against a 42% reduction in the control area; the attenuation of the endemia with reduction of the splenic index (15% versus 65% in the control area); the disappearance of the larvae. Fig. 5 shows the malarial situation of the municipality of Ferrara in the period considered and the effectiveness of the intervention led by the Section⁹³.

The high number of malaria cases observed in the Municipality of Ferrara in the years 1927-1928 was attributed to relapses.

The availability, since 1929, of Plasmoquine, a synthetic antimalarials gametocide against P. falciparum⁹⁴, prompted the Ferrara Section to add the "pre-epidemic human reclama-



Numbers based on data published in Ottolenghi D., Bonalberti E., Brighenti D., Le condizioni della malaria e la lotta antimalarica nelle bonifiche ferraresi (1927-28) RIVMAL 1929 1:113-148

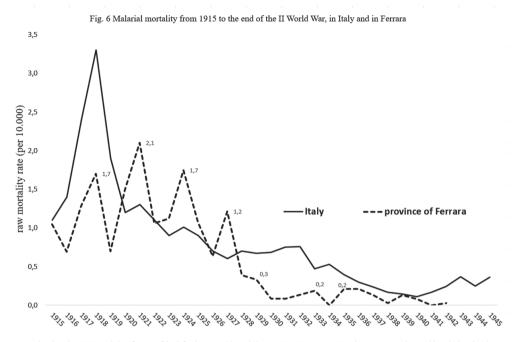
Fig. 5. Malarial epidemic in the municipality of Ferrara (1922-1934) (the arrow indicates the reclamation planned by the Section)

tion" (radical cure of malarial people in order to avoid infection of the anopheles⁹⁵) to the antilarval fight. This renewed activity, to reduce the vulnerability, was achieved through annual campaigns; "in medium or mild endemic areas, such as in the Ferrara or Rayenna areas, there have been really good results%". In the area of Gorino, the new method achieved a reduction in morbidity of over 90%97. The Section also applied the method in Rayenna, with identical results⁹⁸. In the years 1931-32, the pre-epidemic human reclamation method, applied also in Portoverrara, obtained a 95% reduction in morbidity⁹⁹. The working strategy was broadened in 1934, when the Section organized the campaign program on behalf of the newly formed Provincial Antimalarial Committee of Ferrara: treatment with antimalarial plus distribution of insecticidal liquid plus malariologica surveillance until winter season. Furthermore, the malaria patients, of two inhabited centers under very different environmental conditions, were subjected to human reclamation: San Giuseppe (449/1600 residents, with an 85% reduction in morbidity), and Gorino (482/506 residents, with a 45% reduction). The lower effectiveness of the intervention on Gorino was attributed to the impact of malaria present on the nearby Ariano Island in whose rice fields part of the inhabitants of Gorino went to work. The control area consisted of three nearby inhabited centers (Monticelli, Vaccolino and Volano), where only therapeutic quinine was offered: 80% more cases of malaria were recorded than the previous year¹⁰⁰.

The anti-malarial campaign of 1935 extended the pre-epidemic reclamation to all five locations involved in the 1934 campaign, while a mass cure was carried out in Boschetto di Lagosanto (225 treatments in November) as an experimentation of an alternative method to the pre-epidemic treatment. All the interventions obtained a strong decrease in morbidity, albeit with differences between the locations subjected to prophylaxis, while the insecticide liquid was not very effective (attributed to the poor quality of the houses)¹⁰¹.

Starting from 1936, the Provincial Antimalarial Committee of Ferrara directly programmed the campaign of the antimalarial fight in the Lower Ferrara area and supervised its implementation with his own staff, applying pre-epidemic human reclamation for patients and carriers through 15 auxiliary operators¹⁰².

The action of the Ferrara Section drastically reduced malarial incidence and demonstrated the importance of studying local conditions, of combining the radical treatment of all malarial cases with the fight against anophelism and of having an agile organization made up of on-site technical staff. Beside a certain attenuation of the vulnerability produced by the Ferrara demographic decline of the 1930s, the effectiveness of the activity of the Station can be seen in the trend of malarial mortality in Ferrara. After a worsening in the post-war period with four peaks in mortality between 1918 and 1927, starting in 1928 malarial mortality in the Ferrara area remained below the national average, was zero in 1934 and in 1940 and close to zero in 1938 and in 1942 (Fig. 6).



Numbers based on: DGS Statistics of causes of death for the year ... (the periods 1919-23; 1929-30; 1931-32 and 1941-42 are each treated in a single volume).

Fig. 6. Malarial mortality from 1915 to the end of the II World War, in Italy and in Ferrara.

National mortality during the 1930s had a dissimilar trend, due to the difficulties in the generalized implementation of the anti-malarial means of defense, as well as to the increase in population pressure in the countryside and the worsening of the hydraulic system conditions¹⁰³.

The excellent results in Ferrara were nullified by the neglect generated above all by the German occupation; however, the intense activity carried out in Ferrara until the outbreak of the Second World War, reducing vulnerability to levels close to zero created the conditions for the success of the elimination campaign of the years 1946-1950.

The campaign with DDT and the next twenty years: consolidation of the elimination of malaria (1945-1966)

During the war, the malaria prophylaxis suffered because of the economic restrictions, the lack of supplies, the neglect of maintenance. After the war, the Ferrara area had to face the consequences of the war: thousands of hectares of land submerged due to damage to the drainage systems, destroyed bridges, centers razed to the ground, countless craters filled with stagnant water.

"Those who visited the reclamation of the Ferrara area after the war could ascertain in what poor conditions they were. It really seemed that in many areas ...these territories could not be reclaimed. At the Argenta pumping plant there were only

corpses and shattered landing craft. It was a view that shocked and made people fear for the future"104.

An (anonymous) report named "Notes on health and hygiene conditions for the second quarter of 1945" describes the health situation of the Argenta municipality at the end of the war: "The definition of a malarial area given to our country, and which only three years ago was a memory of other times, is now fully topical. Numerous primitive and recurrent forms, multiple causes: first of all the swamping of vast areas of land flooded for war purposes and no longer reclaimed" 105.

The environmental worsening combined with the relaxation of prophylactic measures led to a resurgence of malaria in the province of Ferrara. Year after year, malaria grew until 6888 reported cases in 1946.

Tab. 5. Reported cases of malaria in the province of Ferrara and comparison with the national indicator (1941-1952)

	1941	1942	1943	1944	1945	1946	1947	1948	1949	1950	1951	1952
malaria cases in Ferrara (number)	1169	1999	2431	2130	5997	6888	2222	264	31	5	0	0
Ferrara: malaria morbidity rate (*10.000)	29.7	50.5	61.4	53.8	151.5	180.6	53.3	6.3	0.7	0.1	0	0
Italy: malaria morbidity rate (*10.000)	26.3	36.3	/	82.2	90.1	81.1	46.3	20.1	4.2	0.8	0.1	0.03

Based on: Manzotti A., Paccagnella B. I comuni del Delta padano. In: ACAA, Milano; Giuffrè ed.1954; WHO - Informations sur le programme de lutte antipaludique en Italie -17 avril 1956. Doc. WHO/Mal/163-7

The socio-economic situation of the lower classes remained terrible: "the living conditions of the rural population are primitive and miserable, incompatible with the minimum demands of civil life"; "In this area of considerable agricultural wealth there is the highest winter unemployment and the highest summer unemployment of the whole peninsula". The study on extreme poverty found that in the Po Delta the income of many families was insufficient to ensure minimum living standards¹⁰⁶. Health care remained complex due to communication difficulties and the lack of resources and facilities (for example, one medical practice had an average extension of 3,770 ha)¹⁰⁷. In January 1946, Missiroli presented a plan for the eradication of malaria in Italy, through the indoor application of residual-effect insecticides. In the summer of 1946, treatment with DDT also began in Ferrara¹⁰⁸. The procedure involved sprinkling with a DDT solution (2 g/m²) the interior walls of houses and stables, starting from the height of 1.5 m from the ground (because the anopheles active in Italy are not used to settling below this height). The frequency of DDT spraying was once a year, because DDT remained active for six months on the walls and the malarial trend in Italy was seasonal. In 1945, in Italy 386 deaths from malaria were recorded; in 1946, they dropped to 279; in 1947 the campaign covered most of the malarial areas and 91 deaths from malaria were recorded¹⁰⁹

No deaths from malaria were recorded in Ferrara after 1945.

The success of the campaign depended on the residual efficacy of DDT, on its repellent action and on the lack of development, in the first years, of resistance to DDT in mosquitoes, but also on the simultaneous research and treatment of patients and carriers. To alleviate the poverty of laborers, the Parliament approved the Agrarian Reform

of alleviate the poverty of laborers, the Parliament approved the Agrarian Rewith the "Stralcio" Law (n. 841/1950).

In Ferrara, the "Ente Delta Padano", set up to implement the reform, expropriated 44,200 hectares, assigning them to 5,091 families. Consequently, tens of thousands of laborers found themselves deprived of land, assigned in partnership before the reform, and therefore of income and food integration. The simultaneous change of crops from hemp, which allowed sharing, to fruit growing, in which sharing does not apply, determined mass unemployment and high emigration numbers (about 4,000 inhabitants left the Delta every year, with a reduction of 30% of the inhabitants). For each emigrant, another managed to survive and by decreasing the crowding in the houses, the risk of malarial infection decreased¹¹⁰.

In 1949, in Ferrara the primary infections were 28 and in 1950 the reported cases of malaria were only five, diagnosed as recurrent infections by P. vivax; since 1951 no more cases of malaria were reported. A survey conducted in 1952 in all the malarial areas did not find any positives in Ferrara and here it revealed a splenomegalic index of 1.82%. This index dropped to zero over the next two years.

As Mario Coluzzi¹¹¹ taught, malaria vector populations are not homogeneous entities. Indeed, *An. sacharovi* was still present and expanded its range, favored by the presence of brackish water¹¹². For this reason, insecticide treatments continued until the mid-1950s

The endemic malaria in Ferrara disappeared as a result of DDT but, considering the persistence of *An. sacharovi* after 1950¹¹³, also due to changes in the ecological context (improvement of drainage systems and new agricultural methods eliminated larvae multiplying environments) that reduced receptivity and vulnerability (improved health care eliminated gametocyte carriers).

The partial success of the anti-malarial campaign was sanctioned in 1956 (DPR n.1482/56) when seven municipalities (Ferrara, Massafiscaglia, Migliarino, Copparo, Berra, Formignana and Jolanda di Savoia), equal to 49% of the Ferrara population, were declared free of malaria

The combined effect of the action of DDT and the changes in the ecological context has consolidated the eradication of malarial parasites, despite the persistence of a residual anophelism ("In Italy there has been no sign of resistance and the eradication of malaria has been virtually achieved even though vector anophelines still persist in certain provinces¹¹⁴").

An. sacharovi disappeared from Northern Italy in 1959¹¹⁵.

In 1965, in the Ferrara area the reclamations not yet completed were interrupted.

In 1966, after a further period of surveillance, the last seven municipalities (Argenta, Comacchio, Mesola, Lagosanto, Codigoro, Portomaggiore, Ostellato), equal to 26% of the Ferrara population, were declared free of malaria (DPR n.229/1966). The "colossus with feet of clay", described by Giovanni Battista Grassi as early as 1901¹¹⁶, had finally collapsed.

In 1970, the World Health Organization included Italy among the malaria-free countries, committing the Italian government to continue the surveillance on residual anophelism. Since 1972, the Regions are in charge of this surveillance. According to the "Information system of infectious and diffusive diseases" (Ministerial Decree of 15 December 1990), malaria entails mandatory notification and special investigations. In the last twenty-year period (1999-2019) the Information System reported in Ferrara 99 confirmed cases of malaria (average 5/year)¹¹⁷. The epidemiological investigations have verified in all cases a compatible history of travel to malaria areas abroad: this is the main health problem represented by malaria today in Ferrara and the whole temperate zone¹¹⁸.

Bibliography and notes

Acknowledgements

Thanks to the staff of the consulted libraries: Giuliana Avanzi (Library of the Academy of Medical Sciences of Ferrara), Mirna Bonazza (Ariostea Library), Angela Ghinato (Library of the Institute of Contemporary History of Ferrara), Anastasia Rizzoni (Library "L.A. Muratori" of Comacchio), Rita Corli (Archiginnasio Library - Bologna), Literature Library and Law Library of the University of Ferrara. Thanks to Benedetta Bolognesi (Historical Archive of the Municipality of Argenta) for her paper about Francesco Orta. Thanks to the Public Health Service - Local Healthcare Trust, Ferrara for anonymized data. Thanks to Margherita De Togni for the Language editing.

Bibliography

Boccini F, Ciccozzi E, Di Simone M, Eramo N (eds), Fonti per la storia della malaria in Italia (from now: FSMI) Roma: Ministero per i beni e le attività culturali; 2003.

Bruce-Chwatt LJ & de Zulueta J, Malaria in Italy. In: The rise and fall of malaria in Europe. Oxford: University Press; 1980. p. 89-105.

Coluzzi M, Corbellini G, I luoghi della mal'aria e le cause della malaria. Medicina nei Secoli 1995;7:575-598.

Corbellini G, Storia della malaria in Italia. Scienza, ecologi, società. Roma, Carocci, 2022. Gilles HM, Warrell DA, Bruce-Chwatt's Essential Malariology. Third edition. London: Arnold; 1993.

Nani M, Migrazioni bassopadane. Un secolo di mobilità residenziale nel ferrarese (1861-1971). Palermo; New Digital Press, 2016.

Ottolenghi D, Problemi igienici della bonifica integrale. Firenze: Barbera; 1936.

Pancaldi R, Malaria, scienza e società a Ferrara. Atti e Memorie della Deputazione Provinciale Ferrarese di Storia Patria 2018;24:273-311.

Quarzi AM, Tromboni D, Malaria e mondo contadino nel basso ferrarese tra fine dell'800 e inizio del '900. In: Valenti C (ed.), Aspetti storici e sociali delle infezioni malariche in Sicilia e in Italia. Atti II seminario C.I.S.S.O. Palermo: Priulla; 1987. (from now: CISSO)

Serpieri A, La bonifica nella storia e nella dottrina Bologna: Edagricole; 1957.

Vicentini CB, Manfredini S, Mares D, Lupi S, Guidi E, Contini C, Malaria in highly endemic areas of northern Italy: remedies and substitutes in the medical practice of the nineteenth century. InfezMed 2014;2:56-177.

Abbreviations

AAD: Atti del 2° Convegno L'azione della medicina sociale per la rinascita delle aree depresse.

ACAA: Atti del Congresso internazionale di studio sul problema delle aree arretrate.

AIAC: Annali dell'Istituto Alcide Cervi.

ASC-A: Archivio Storico del Comune di Argenta (FE).

ASI: Annuario Statistico Italiano.

ASSM: Atti della Società per gli studi della Malaria.

DGS: Direzione Generale di Statistica. RIVMAL: Rivista di malariologia.

- 1. Bastianelli G, Malaria. RIVMAL 1942;1:80-95.
- 2. Nitti FS, Inchiesta sulle condizioni dei contadini in Basilicata e in Calabria. Bari: Laterza; 1968. p. 87. Quoted in: Carli Ballolla S, Da pescatori a contadini. La bonifica e la riforma agraria. Storia di Comacchio nell'età contemporanea. Ferrara: Este; 2005.
- 3. Carli Ballolla S, Da pescatori a contadini. La bonifica e la riforma agraria. Storia di Comacchio nell'età contemporanea. Ferrara: Este; 2005. p. 607.
- 4. The historical series of mortality are based on processing of published data (for Ferrara the data are obtained from the volumes on the causes of death edited by the D.G.S. then ISTAT from 1882 to 1953; for Italy: in addition to the data cited, also Romanelli V, The lethal pathology in Italy from 1887 to 1964. Rome: Totograph; 1967). Data on population are obtained from the volumes on Population movement edited by D.G.S. for the years under review. The history of the fight against malaria is based on publications and original documents, some unpublished. The activity of the Bando antimalarial Station is based on the reports by Centanni and Orta and documents found in the Historical Archives of the Municipality of Argenta (directed by B. Bolognesi). The activity of the Experimental Section for the fight against malaria in reclamation is based on the reports published by the team. The archive of the Prefecture of Ferrara is currently closed (communication from the Director). The archive of the Provincial Doctor of Ferrara has kept only documents on pharmacies (https://archivi.ibc.regione.emilia-romagna.it/ibccms; consulted 15 September 2021).
- 5. The ecological context plays an essential role in malaria: "Everything about malaria is shaped and conditioned by local conditions to such an extent that it gives rise to a thousand different diseases and epidemiological puzzles. Like chess, is played with a few pieces, but is capable of an infinite variety of situations". Hackett LW, Malaria in Europe. London: Oxford University Press; 1937. Reiter P, Global warming and malaria. Malar J 2008;7(1):S3. [Lewis Wendell Hackett (1884-1962) was a public health doctor of the Rockefeller Foundation; he worked in Italy with Alberto Missiroli. Ref. 80]
- 6. Hackett LW, Missiroli A, The varieties of Anopheles maculipennis and their relation to the distribution of malaria in Europe. RIVMAL 1935;14:45-109.
- (XYZ) pibect is Russell's formula (Russell PF, Man's mastery of malaria. London: Oxford University Press; 1955). Interpretation: X carriers of malarial plasmodia; Y Anopheles mosquitoes; Z susceptible people exposed to infection; p Plasmodium; i immune status; b behaviors (of humans and mosquitoes); and environment; c local control measures; t treatment.

- 8. Boccolini D, Romi L, D'Amato S, Pompa M, Majori G, Sorveglianza della malaria in Italia. Giornale italiano di medicina tropicale 2007;12:5-12.
- 9. The DDT [1,1,1-trichloro-2,2-bis(p-chlorophenyl) ethane] was the first synthetic insecticide, both highly effective and low toxic (LD50 in humans: 10 mg/kg). Its disinfesting action acts for a long time thanks to its resistance to light and oxidation.
- 10. As an example: the construction of a kilometer of railway required the felling of a thousand oaks and the excavation of a borrow quarry of 5,000 cubic meters.
- 11. Della Peruta F, Luigi Torelli e la lotta contro la malaria. In: CISSO, pp. 183-188.
- 12. Pareto R, Sulle bonificazioni, risaie ed irrigazioni del Regno d'Italia. Milano: Tipografia degli ingegneri; 1865.
- 13. Brighenti D, Ricerche sull'*Anopheles sacharovi Favr*. RIVMAL 1930;I(1):130-134; Ottolenghi D, Ricerche sulle razze di A. maculipennis del Ferrarese e di alcune zone limitrofe. Bull. Sc. Med. Bologna 1933;3:574-588.
- 14. Ottolenghi D, Item: "Anofelismo". Enciclopedia Italiana, 1929.
- 15. Isenburg T, Investimenti di capitale e organizzazione di classe nelle bonifiche ferraresi (1872-1901). Firenze: La Nuova Italia; 1971. p. 2.
- 16. Dalle Donne G, Tonelli A, Zaccanti C, L'inchiesta sanitaria del 1899: la voce dei medici nel caso dell'Emilia orientale e della Romagna. Milano: Franco Angeli; 1987. p.101.
- 17. Cazzola F, Le campagne emiliane dall'Unità alla Prima guerra mondiale. AIAC 1985;7/85.
- 18. Nani M, Bonifica e mobilità: esplorazioni sul caso ferrarese (1872-1900) Popolazione e Storia 2015;1:81-99.
- 19. Prosperi A, Un volgo disperso. Contadini d'Italia nell'Ottocento. Roma: Einaudi; 2019.
- 20. The Gini Index measures inequality in income distribution, it ranges from 0 (min) to 1 (max). Buonanno P, Esposito E, Gulino G, Social adaptation to diseases and inequality: historical evidence from malaria in Italy. Working Papers 1220, Barcelona: Graduate School of Economics; 2020.
- 21. Deriu G, Le abitazioni rurali nell'Italia postunitaria: i dati dell'inchiesta agraria Jacini. Tesi di laurea in Lettere moderne, Università di Cagliari, 1996. Database http://web.gio-der.altervista.org/jacini/index.php (ultimo accesso 30/12/2021).
- Panizza M, Risultati dell'inchiesta istituita da Agostino Bertani sulle condizioni sanitarie dei lavoratori della terra in Italia - riassunto e considerazioni. Roma: Stabilimento Tip. Italiano: 1890.
- 23. Centanni E, Orta F, La malaria in provincia di Ferrara ASSM 1901;II:221.
- Badaloni N, La lotta contro la malaria Relazione al Consiglio superiore di sanità. Roma: Mantellate; 1910.
- 25. Ballotta F, Sulla salubrità dell'aria di Comacchio. Ferrara: Taddei; 1849. p. 57.
- 26. Luigi Bosi (1809-1883): professor of Pathology at the University of Ferrara.
- 27. Bosi L, Lezioni di medicina teorico-pratica. Ferrara: Taddei; 1859.
- 28. Sormani G, Geografia nosologica dell'Italia. Annali di statistica serie 2 vol. VI. Roma: Eredi Botta; 1881.
- 29. Giuseppe Sormani (1844-1923): since 1879, first Italian professor of Hygiene at University of Pavia.
- 30. Torelli L, Carta della malaria dell'Italia. Firenze: Stabilimento Giuseppe Pellas; 1882.
- 31. Missiroli A, Hackett LW e Martini E, Le razze di Anopheles maculipennis e la loro importanza nella distribuzione della malaria in alcune regioni d'Europa. RIVMAL 1933; XII:l-58.
- 32. Celli A, Andamento periodico delle febbri malariche negli Ospedali di Roma dal 1850 a oggi. ASSM 1908;IX:267-287.

- 33. Sforza C, Gigliarelli R, La malaria in Italia. Roma: Tipografia degli stabilimenti militari di Pena: 1885.
- 34. Dalle Donne G, Ref. 16.
- 35. Orta F, Triennio 1904 05 06. Note di demografia sanitaria e di epidemiologia. Argenta: Tipografia Argentana; 1907.
- 36. Veronesi G, Le istituzioni sanitarie della Provincia di Ferrara. Gazzetta Ferrarese n. 110 Ferrara 1862. In: Quarzi AM, Tromboni D, ref. bibliography
- 37. Raseri E, Le condotte mediche in Italia. Annali di Statistica s.3 vol.1. Roma: Eredi Botta; 1882.
- 38. DGS ASI Seconda Serie vol. I 1911 Roma: Tipografia Nazionale; 1912.
- 39. Celli A, Die malaria in Italien im Jahre 1911. Lipsia: Centralblatt für parasitenkunde; 1912.
- 40. Antonio Campana (1751-1832): professor of Pharmaceutical chemistry in the University of Ferrara; author of widespread "Farmacopea ferrarese".
- 41. Campana A, Farmacopea ferrarese. Seconda edizione. Firenze: Piatti; 1803.
- 42. Scelsi G, Statistica della provincia di Ferrara. Ferrara: Bresciani; 1875.
- 43. Corti P, Malaria e società contadina nel Mezzogiorno. In: Della Peruta F (ed.), Storia d'Italia Annali vol. 7. Malattia e medicina. Torino: Einaudi; 1984. p. 663.
- 44. Bonelli F, La malaria nella storia demografica ed economica d'Italia: primi lineamenti di una ricerca. Studi storici 1966;7:659-87.
- 45. Corti P, Ref. 43.
- 46. Salaroli L, Relazione sulle condizioni igienico-sanitarie del Comune di Comacchio (1895). In: Dalle Donne G, Ref. 16. p. 231-238.
- 47. Casorati E, La malaria nel comune di Argenta studio statistico-sanitario. Argenta: Tip. Argentana; 1900.
- 48. Enea Casorati was also a member of this society.
- 49. Statuto della Società per gli studi della malaria. In: Fortunato G e Nitti FS, La divina droga. Chinino e lotta alla malaria in Italia all'alba del Novecento. Milano: La vita felice editore; 2015.
- 50. Celli A, L'opera della società per gli studi della malaria (1898-1908). Leipzig: 1908. In: Bevilacqua P, Rossi Doria M, Le bonifiche in Italia dal '700 a oggi. Bari: Laterza; 1984. p. 245-266.
- 51. Eugenio Centanni (1863-1942): professor of Pathology at the University of Ferrara from 1899 to 1902; since 1903 professor of Pathology at the University of Cagliari.
- 52. Angelo Celli (1857–1914): Professor of Hygiene since 1890 at the University "La Sapienza" of Rome. To the fruitful research on malaria, he associated political activity and work for application in the most backward territories (including Ferrara).
- 53. Centanni E, La malaria e la sua diffusione nella provincia di Ferrara: campagna malarica del 1900. Discorso inaugurale per l'apertura dell'anno scolastico 1900-1901 nell'università di Ferrara. Ferrara, 1901.
- 54. Francesco Orta, born in 1874, graduated in Bologna in 1899, "medico condotto" to Argenta since 1899, graduated from the course for health officer of the University of Rome in 1901 (by Celli A), Health Officer of the Municipality of Argenta from 1905 to 1927. Sources: ACS-A Carteggio 1901 1965, b.1208 signature 999; Bolognesi B, Un medico condotto di paese: Francesco Orta. From: "Recupero della memoria storica sanitaria di Argenta". Argenta: Tip. Argentana; 2012.
- 55. Orta F, La malaria nel ferrarese nel 1901. ASSM 1902.

- 56. Orta F, La difesa contro la malaria. Argenta: Tip. Argentana; 1901.
- 57. Orta F, La campagna antimalarica nel ferrarese nel 1902. ASSM, 1903.
- 58. Crainz G, Il proletariato agricolo della valle del Po. Noticiario de historia agraria 1992;3:75-90.
- 59. Prato-Previde GC, Terre nuove d'Italia. La riforma sociale 1910;XVII(21):408-445.
- 60. Poggiorenatico Ro, S. Agostino, Pieve di Cento.
- 61. Snowden F, La conquista della malaria. 1900-1962 Torino: Einaudi; 2008. p. 61.
- 62. Orta F, La malaria nel ferrarese durante il 1908. Roma, ASSM 1909.
- 63. Sindaco di Argenta (16 dicembre 1909). [Lettera al Ministero dell'Interno] (ACS-A Carteggio 1901 1965, b. 727; segnatura 518).
- 64. Badaloni N, Ref. 24.
- 65. Orta F, Lo stato attuale della malaria in provincia di Ferrara. La malariologia 1916;IX(6):1-8. (ASC-A Carteggio 1901 1965, b. 1000; segnatura 791).
- 66. "The conspicuous improvement in the conditions of workers, due to various factors". Tambroni R, Contini S, La pellagra nella provincia di Ferrara. Ferrara, 1910. In: Dalle Donne G, Ref. 16; p. 99.
- 67. DGS e del Lavoro ASI Seconda Serie vol. I -1911 Roma: Tipografia Nazionale; 1912
- 68. Badaloni N, Ref. 24.
- 69. Anonymus, Guerra alla malaria. In: La Provincia di Ferrara (periodico) 13 agosto 1909.
- 70. Orta F, Contributo alla profilassi della malaria Bologna: Andreoli; 1909. (ASC-A Carteggio 1901 1965, b. 727; segnatura 518).
- 71. Orta F, Ref. 54.
- 72. Orta F, La lotta alla malaria in provincia di Ferrara. La rivista 1917;41(28):8.
- 73. Viviani R, Martinelli G, Studio sull'andamento dell'infezione malarica nel periodo interepidemico 1922-23 in una zona del delta del Po. Il Policlinico1924:268-273.
- 74. FSMI (ref. bibliography) p. 68
- 75. Monti G, La malaria e le bonifiche nel Ferrarese. Ferrara: Industrie grafiche italiane; 1924.
- 76. Nani M, Fascismo e mobilità nel Ferrarese. Zapruder 2016;40.
- 77. Cazzola F, Aspetti della questione agraria nel ferrarese dalla grande crisi alla Legge Stralcio (1930 1950). Atti del convegno "Lotte di classe nelle campagne ferraresi" Bologna: Clueb; 1981.
- 78. Bellini L, Bonifica integrale colonizzazione e vendite organizzate. Roma: S.A.P.I.; 1935.
- 79. Bruzzo A, Andamento demografico e sviluppo economico in provincia di Ferrara: una verifica empirica della relazione per alcuni periodi storici. Quaderni DEM 2015;4:11.
- 80. Anonymus Le bonifiche in Italia: situazione ferrarese. RIVMAL 1928;3:822-823.
- 81. Hackett, after his first visit in Italy, wrote: "Malaria is a local and highly technical problem. The government has developed an elaborated machinery for taking care of the sick individual, but no provision is made for the study of the local causes of malaria or the control of anopheles mosquitoes." In: Stapleton DH, A success for science or technology? The Rockfeller Foundation's role in malaria eradication in Italy, 1924-1935. Medicina nei secoli1994;6(1):213-228.
- 82. Alberto Missiroli (1881-1951): malariologists, he masterminded the DDT elimination campaign in 1946.
- 83. The Rockefeller Foundation's Italian campaign against malaria began in 1924 and continued until the outbreak of World War II. Her funding helped to construct a Malaria laboratory at the Institute of Public Health in Rome. The Foundation remained focused on the effective use of insecticides against both larval and winged forms. Stapleton DH, Ref. 80.

- 84. Paris green (copper aceto arsenite) is an arsenic-based organic pigment, cheap, innocuous (DL50: 22 mg/kg) and extraordinarily efficacious larvicide for Anopheles larvae; it was used mixed with road dust. Missiroli A, La prevenzione della malaria nel campo pratico. Terza relazione (1928-29). RIVMAL 1930;6:667-705.
- 85. Donato Ottolenghi (1874-1942): Professor of Pathology and Hygiene at the University of Bologna and member of the Malaria Commission of the League of Nations.
- 86. Ottolenghi D, La Stazione Sperimentale per lo studio della malaria nelle bonifiche ferraresi. Corriere Padano 1927; 24:4.
- 87. The Rockefeller Foundation. Annual report, 1926. p. 202-205.
- 88. Giuseppe Brotzu (1895-1976): since 1934, Professor of Hygiene at the University of Cagliari.
- 89. Ottolenghi D, Problemi igienici della bonifica integrale. Firenze: Barbera; 1936. p.73.
- 90. Splenic rate is a raw index that expresses the proportion of children with a palpable enlargement of the spleen.
- 91. Ottolenghi D, La bonification intègrale italienne dans le cadre de la lutte antipaludéenne et de l'hygiéne générale. RIVMAL 1935;110-114.
- 92. FSMI, Ref. bibliography, Tavole fig. 28 Topografia della zona malarica del Canale Boicelli.
- 93. Ottolenghi D, Bonalberti E, Brighenti D, Le condizioni della malaria e la lotta antimalarica nelle bonifiche ferraresi (Relazione per gli anni 1927-28). RIVMAL 1929;VIII(2):13-148,133-143.
- 94. Plasmoquine is the trade name of pamaquine, the first synthetic antimalarial of the 8-aminoquinoline series. It had a limited action on the asexual form of P. falciparum and toxicity that was by no means negligible. However it has a gametocidal action against P. falciparum and reduce the relapse rate of P. Schiassi F, Merighi G, La plasmochina nella cura della malaria dei bambini. Il Policlinico 1928;XXXV:893-898; Zschucke J, La terapia causale della malaria e i progressi fatti in questi ultimi anni nella lotta antimalarica. Bull. Sc. Med. Bologna 1932;3:380-390.
- 95. Ottolenghi D, Le traitement pré-épidemiques des impaludés en tant que moyen de lutte antipaludéenne. RIVMAL 1935;100-109.
- 96. Ottolenghi D, Problemi igienici della bonifica integrale. Firenze: Barbera; 1936. p.74-75.
- 97. Ottolenghi D, Rosa A, Ricerche sulle varietà di A. maculipennis del Ferrarese e di alcune zone limitrofe. RIVMAL 1935;2:297-323.
- 98. Brotzu G, Bonifica umana in due zone malariche del ravennate. Bull. Sc. Med. Bologna 1932;2:249-255.
- 99. Rosa A, La bonifica umana primaverile nella lotta antimalarica. Bull. Sc. Med. Bologna 1932;3:315-334.
- 100. Rosa A, Suzzi Valli E, L'Atebrin e la Plasmochina nella bonifica umana antimalarica. RIVMAL 1936;I(1):32-58.
- 101. Rosa A, Suzzi Valli E, Maccolini R, Ancora sull'Atebrin e la Plasmochina nella bonifica umana antimalarica. RIVMAL 1936;I(2):258-287.
- 102. Borea L, Campagna antimalarica nel Basso Ferrarese durante l'anno 1936. RIVMAL 1937;1:143-153.
- 103. Ministero dell'Interno, Sui fatti e sui provvedimenti più notevoli riguardanti l'igiene e la sanità pubblica nell'anno 1933 Roma: Istituto Poligrafico dello Stato 1934 p.40-44 e 212.
- 104. Sullam A, Intervento al Convegno "L'azione della medicina sociale per la rinascita delle aree depresse". In AAD Ferrara,1955. p. 251

- 105. Appunti sulle condizioni igienico sanitarie per il secondo trimestre 1945. ASC-A: Carteggio 1901 1965, b. 1172.
- 106. Nenni G e Nicotra M, Aspetti della miseria nel Delta padano. Atti della Commissione Parlamentare sulla miseria vol. VII, 1953 (estratto).
- 107. Paccagnella B, Problemi igienico-sanitari del Delta padano. In AAD Ferrara,1955 p. 42-53.
- 108. Canaperia G, Malaria control in Italy. 1948 Doc. WHO.IC/Mal/26.
- 109. Il piano di lotta antianofelica con il DDT. RIVMAL 1947;XXVII (2):107.
- 110. Nocelli L, Riforma e cooperazione. In AAD Ferrara, 1955 p.127-134.
- 111. Mario Coluzzi (1938-2012): malariologist, evolutionary biologist; professor of Parasitology at the University "La Sapienza" of Rome and director of the WHO Collaborating Center on Malaria Epidemiology and Control.
- 112. De Negri U, Sorgenti metanifere e malaria nel Polesine. RIVMAL 1946;6:217-222.
- 113. Canalis A, De Negri U, Frizzi G, Sepulcri P, L'anofelismo nel Veneto dopo dieci anni di trattamento con disinfestanti ad azione residua. RIVMAL 1956;35:39-57.
- 114. WHO Malaria conference. Technical report series n. 132 Geneva: WHO; 1957.
- 115. Majori G, Breve storia della malaria e della sua eradicazione in Italia. Med. J Mediterr. J Hematol. Infect Dis. 2012; 4(1):e2012016. https://doi.org/10.4084/MJHID.2012.016.
- 116. Giovanni Battista Grassi (1854-1925): professor of Comparative Anatomy at the University "La Sapienza" of Rome, in 1898 he determined the transmitting agent of malaria. Quote from: Grassi GB, Studi di uno zoologo sulla malaria. Roma: Accademia dei Lincei; 1902.
- 117. Overall cases show this etiological distribution: *P. falciparum* 80%; *P. vivax* 7%; *P. malariae* 1%; mixed forms 12% (data sources: Regione Emilia-Romagna, Epidemiologia della malaria in Emilia-Romagna 1999-2011. Bologna 2012; Public Health & Hygiene Service ASL Ferrara)
- 118. Agudelo HN, White BP, Franco-Paredes C, McGhee M, An update on prevention of malaria in travelers. Ther. Adv. Infectious Dis. 2021; 8:1-17.

Aldo De Togni: orcid.org/0000-0003-4337-1461